INSTALLATION guide



inteo EOLIS sensor RTS

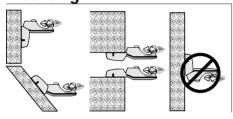
The **EOLIS sensor RTS** is a radio sensor for awnings with a protection against wind damage.

The wind threshold can be set directly on the **EOLIS sensor RTS**.

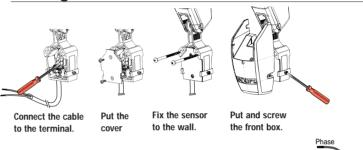
The EOLIS sensor RTS has to be used with the OREA RTS and ALTUS RTS motors.

Installation:

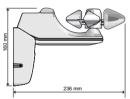
Mounting



Cabling



Characteristics



Mains supply: 220-240 V~ 50/60 Hz

Protection index: IP34 (cable bushing not drilled. Only guaranted if professionally installed).

Operating temperature : -20°C to +50°C

Class II product once installed

C € 01165 Hereby, SOMFY, declares that this equipment is in compliance with the essential requirement is in compliance with the essential requirement in the complex of the control o

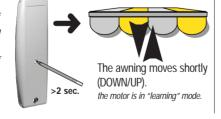
2 Programming:

The motor must be in its learning mode to record an **EOLIS sensor RTS**.

Up to three **EOLIS sensors RTS** can be memorized in a motor and one **EOLIS sensor RTS** can be memorized in several motors.

Enter the "learning" mode

Press more than 2 seconds on the programming button of a RTS control which is already memorized in the motor. (please refer to the installation guide of the concerned motor).



Record or delete a sensor

Press briefly on the "prog" button of the EOLIS sensor RTS.

The awning moves shortly (DOWN/UP).

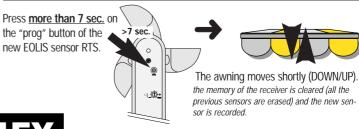
If it is a new sensor : it will be recorded in the motor.

If the sensor was already recorded : it will be erased.

230V - 50Hz

2 wires x 0,75 mm

Erase all the sensors and record a new one





3 Functionning:

The EOLIS sensor RTS is able to protect an awning regarding the WIND by controling the OREA RTS or the ALTUS RTS motors.

The WIND threshold can be adjusted by a potentiometer accommodate wind speed between 10 to 50 Km/h.



WIND function

When the wind speed exceeds the threshold set by the EOLIS sensor RTS, an UP order is given to the awning after 2 sec.



As long as the measured wind speed is higher than the

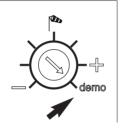
adjusted threshold, any order is inhibited.



after 30 sec.

DEMO mode

In this mode all delay times are reduced to ease installation and the wind threshold is 10Km/h. The mode is selected by turning the wind potentiometer clockwise to the limit.



Temporisations (with OREA and ALTUS)

	Normal mode	<u>Demo mode</u>
WIND appearing timing	2 sec.	2 sec.
WIND disappearing timing	30 sec. 12 min.	15 sec.

